February 22, 2018 Dr. Richard Boucher, Interim Director / Chief Staff Physician Student Health Services, CSUF

HEALTH CENTER FEE

"Providing the Services and Support to Achieve Your Highest Potential"

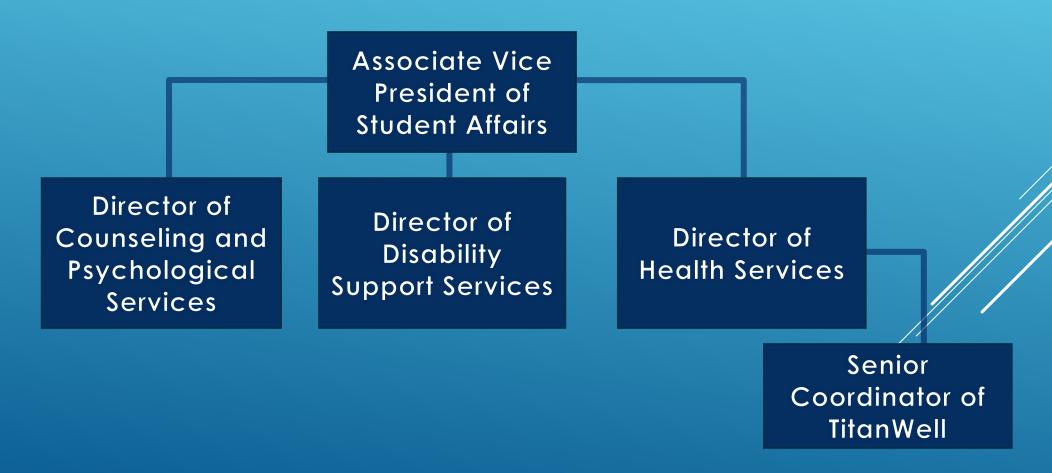
STUDENT WELLNESS

OVERVIEW

- > Governance
- > History
 - Fee Proposal Fall 2011
- Revenues and Expenditures
- > Purpose
 - What We Have Accomplished
 - Mental Health Services
 - Education and Prevention
- > Questions

GOVERNANCE

Student Wellness – Management Team



GOVERNANCE

> Management Team

- Director of Health Services
- Director of Counseling and Psychological Services
- Director of Disability Support Services
- Senior Coordinator TitanWell

> SHAC (Student Health Advisory Committee)

- Students
- Faculty
- Staff

> Executive Order 943

 AAAHC Accreditation (Accreditation Association of Ambulatory Health Care)

HEALTH CENTER FEE HISTORY



Nurse Couper

- The Policy of the Board of Trustees on Student Health Services was adopted initially as a comprehensive system-wide policy in **1977**.
- Revised in May 1988 and required that basic student health services be available to all regularly enrolled students at no additional charge.
 - Treatment for illnesses and injuries
 - Family planning services
 - Health education
 - Counseling for individual health problems
- In addition, the policy allowed campuses to offer additional elective, "augmented" services free of charge or for a fee.

MORE HISTORY

- In the **early 1990's**, a dramatic change to the fiscal climate prompted a reevaluation of the existing policy.
 - Several CSU campuses reported an inability to provide basic health services without additional revenue.
- Accordingly, in November **1992**, the Board of Trustees delegated to the Chancellor the authority to approve exceptions to the fee restrictions of the policy.
 - Such exceptions were permitted with the understanding that a task force would undertake a comprehensive review of the provision and financing of student health services.
- > 1994 CSUF Students Voted for a Mandatory Health Fee of \$40 per year

EVEN MORE HISTORY

- > 1997/98 Fee was \$50 per year
- > 10 Year Health Center Fee History

CAMPUS BASED FEES

Health Services


\$85 07/08 08/09 09/10

\$90 \$90 \$90 \$90 10/11 11/12

\$70 \$72 \$74 \$76 \$78 \$80 \$160 \$160 \$163

15/16 16/17 17/18

- > In August 1995, Executive Order 637, CSU Policy on Student Health Services was issued
- > Updates to the Executive Order
 - 2002 EO 814
 - 2005 EO 943




FALL 2011 WHAT WAS PROPOSED AND APPROVED IN FALL 2011?

- Increase fee from \$45/sem. to \$70/sem. (Fall 2012) and \$2 increments each semester for 5 semesters
- > Fall 2017 \$81.44/semester

Increase number of Mental Health Counselors from 10 to 18

• Ratio 1:3500/3600

- Case Manager
- Increase Psychiatric Care
- Additional Receptionist
- After Hours Phone Crisis Service



CSU HEALTH CENTER FEE

2016-17 System-wide Health Center Fee

Maritime	\$680	Sacramento	\$232	
Humboldt	\$428	Fresno	\$226	
Sonoma	\$388	East Bay	\$225	
Stanislaus	\$376	Channel Islands	\$190	
San Francisco	\$314	Monterey Bay	\$186	
San Luis Obispo	\$308	Los Angeles	\$165	
	\$300	Fullerton	\$163	
San Marcos	and the second s	Dominguez Hills	\$150	
San Diego	\$300	Northridge	\$120	
Bakersfield	\$296	Long Beach	\$20	
San José	\$290			
Chico	\$270	<u>Average</u> : \$269		
Pomona	\$265	CCUT to a to \$100 loss than the amount		
San Bernardino	\$247	CSUF fee is \$100 less than the average and we are the largest CSU.		
		and we are me large:	ST C30.	

REVENUE & EXPENSES FALL 2017

Revenue

\$81.44/semester 40,439 students	\$3,302,221
Deposits to cashier (Health Services)	\$84,192
Total Revenue Collected Fall 2017:	\$3,386,413

Expenses

Salaries \$4,223,873

 Management Salaries, Counseling, Psychiatry Health Services, TitanWell, Benefits

Supplies

Promotional Items & Supplies & Services

Total Expenses:

\$376,585

\$4,600,458

PURPOSE

- ➤ International Recommendations for Counselor to Student Ratio 1 to 1000/1500
- > Growing Nation-wide Mental Health Crisis on Campuses
- > Data From our Campus
 - Healthy Minds Survey
 - NCHA
 - Major Depression
 - Aggressive Behavior
 - Considered Attempting Suicide (9% 3,240)
 - Made a Suicide Plan (3% 1,080)
 - Attempted Suicide (1% 360)

PURPOSE CONT.

- > Increased Demand
- > Increased Severity
- Increased Housing On Campus
- Barrier to Access in the Community/Cost
- > Training for Faculty, Staff & Students
- Campus Resource for a Safer Campus Community

WHAT HAS BEEN ACCOMPLISHED

- > 17 ½ Counselors
 - Including 1 full time person at the Irvine Campus
 - Plus 3 Doctoral Interns from our APA Accredited Internship Program

Recommended ratio 1:1400

- > 1 Case Manager
- > Receptionist
- > Ratio Change: 1 to 2,285 With Interns: 1 to ~2,000
- Current Ratio: 1 to 1800
- Increased Psychiatric Services
 - Addition of Full Time Psychiatric Nurse Practitioner
- ➤ After Hours 24/7 Call Service ProtoCall

WHAT HAS BEEN ACCOMPLISHED CONT.

- Primary Care Provider to patient 1 to 2500
- ➤ Current CSUF ratio 1 to 5,055
- > Addition of Pharmacist
- > Addition of Physician
- > Addition of 2 Nurse Practitioners in Health Services
- Expanded Campus Support and Training
- > Expansion of TitanWell/Health Education and Prevention
 - TitanWell HUT On campus 4 hours a day, in different locations, Monday- Thursday
 - BACCHUS Peer Health Educators
 - Nutrition Advocates/Peer Program
 - Active Minds
 - Addition of Health Educator and Dietician



AND THERE'S EVEN MORE!

- > Wellness Classes
 - Art of Wellness
 - Mood Wellness
 - Stress Wellness
 - Thought Wellness
 - Yoga as Healing
- > Student Wellness Without Walls
 - The TitanWell Hut
 - Collaboration with many areas on campus
 - Fullerton Flu Fighters

ONGOING BASIC & AUGMENTED SERVICES

- Primary Care Medical Visits
- Radiology
- > Pharmacy
- Family PACT Family Planning Services
- Laboratory Services
- > Immunization Services
- > Counseling

- > Psychiatry
- > Physical Therapy
- Orthopedics and Sports Specialist
- > Chiropractic
 - > Acupuncture
 - > Optometry
 - > Walk-In Care

ONGOING BASIC & AUGMENTED SERVICES

> Fall 2017 Number of visits

•	Primary Care	7115
•	Nursing	3157
•	TitanWell	165
•	PTSR	1657
•	Chiropractic	1148
•	Acupuncture	14
•	Psychiatry	730
•	Orthopedics	161
•	Optometry	33
•	Family PACT	915

ONGOING BASIC & AUGMENTED SERVICES STATISTICS

CAPS 2016-17

- 6% of the CSUF student body used services at CAPS
- Provided 9,351 counseling and 1,951 psychiatric appointments which were utilized by 2,340 students
- Each semester, CAPS offered 4 weekly psychotherapy groups to provide students with added counseling support
- Case Management was provided for 103 students with 181 case management appointments

- Participated in 161 Outreach Events, serving 4,052 students
- Yoga as Healing and Eating Task Force Added
- > 50 Wellness Workshops were offered
- Daily Walk-in/Crisis: 524 appointments for 460 students
- Irvine Campus: 1 Full time counselor provided 500 psychotherapy appointments to 131 students

ONGOING BASIC & AUGMENTED SERVICES

TitanWell 2016-17

- Total attendance for workshops, individual appointments, campus events, and the Titan Hut was 30,189
 - 2015 2016: 39,424
- Presented 4 different sessions at the national BACCHUS Convention:
 - Greek Up the Party, Sleep Eazzzy,
 Dog Therapy Pilot Program, &
 Nutrition Advocates

- Programming included:
 - Sleep Health
 - Stress Management
 - Nutrition Workshops
 - Sexual Health
 - Alcohol and Other Drugs

- > Collaborations:
 - University 100, New Student Programs, American Language Program, Fraternity and Sorority Life, Housing and Residence Life, University Athletics, Allied Health Academy, Diversity Inclusion Resource Centers

QUESTIONS?