April 19, 2017 Leticia Gutierrez-Lopez, Psy. D. Director of Counseling and Psychological Services Student Wellness, CSUF

# Health Center Fee & Health Facilities Fee

"Providing the Services and Support to Achieve Your Highest Potential"
STUDENT WELLNESS

#### Overview

- ▶ Governance
- ► Health Center Fee History
- ▶ Fee Proposal Fall 2011
  - What was Proposed
- What We Have Accomplished
  - Mental Health Services
  - Education and Prevention
  - Integration of Services

- Revenues and Expenditures
- ► Health Facilities Fee
- ➤ The Future
  - Integration and Utilization of Space
  - Continued Integration of Services
- Questions & Discussion

#### Governance

**Executive Director** 

Director of Counseling and Psychological Services

Director of
Disability Support
Services

Director of Health Services

Coordinator of TitanWELL

Student Wellness



#### Governance

(Applies to both Health Center Fee and Facilities Fee)

- ► SWET (Student Wellness Executive Team)
- ► Management Team
  - Directors and Leads from all areas of Student Wellness
  - SHAC President
- ► SHAC (Student Health Advisory Committee)
  - Students
  - Faculty
  - Staff
- Executive Orders 943 and 1053
  - AAAHC Accreditation (Accreditation Association of Ambulatory Health Care)

# Health Center Fee History



Nurse Couper

▶ The Policy of the Board of Trustees on Student Health Services was adopted initially as a comprehensive system-wide policy in 1977. This original policy was revised in May 1988 and required that basic student health services, covering treatment for illnesses and injuries, family planning services, health education, and counseling for individual health problems, be available to all regularly enrolled students at no additional charge. In addition, the policy allowed campuses to offer additional elective, "augmented" services free of charge or for a fee.

From 2001 Audit Report

## **More History**

- In the early 1990's, a dramatic change to the fiscal climate prompted a reevaluation of the existing policy. Several CSU campuses reported an inability to provide basic health services without additional revenue. Accordingly, in November 1992, the Board of Trustees delegated to the Chancellor the authority to approve exceptions to the fee restrictions of the policy. Such exceptions were permitted with the understanding that a task force would undertake a comprehensive review of the provision and financing of student health services.
- ▶ 1994 CSUF Students Voted for a Mandatory Health Fee of \$40 per year

# **Even More History**

- ▶ 1997/98 Fee was \$50 per year
- ▶ 10 Year Health Center Fee History

CAMPUS BASED FEES

Health Services \$85 \$90 \$90 \$90 \$140 \$148 \$156 \$160 \$160

FISCAL YEAR 06/07 07/08 08/09 09/10 10/11 11/12 12/13 13/14 14/15 15/16

- In August 1995, Executive Order 637, CSU Policy on Student Health Services was issued
- ▶ Updates to the Executive Order
  - 2002 EO 814
  - **2005 EO 943**

# What Was Proposed and Approved in Fall 2011 Health Center Fee



Increase Fee Incrementally from \$45/sem. to \$80/ Sem. (\$2 increments/Fall 2015)

- Increase number of Mental Health Counselors to from 10-14
  - 3500/3600 to 1 ratio
- Case Manager
- ► Increase Psychiatric Care
- Additional Receptionist
- ► After Hours Phone Crisis Service


## Health Center Fee Purpose

- ► International Recommendations for Counselor to Student Ratio 1 to 1000/1500
- ► Growing Nation-wide Mental Health Crisis on Campuses
- ▶ Data From our Campus
  - Health Minds Survey
  - National College Health Assessment (NCHA)
    - Major Depression
    - Aggressive Behavior
    - Considered Attempting Suicide (9% 3,240)
    - Made a Suicide Plan (3% 1,080)
    - Attempted Suicide (1% 360)

# Health Center Fee Rationale and Purpose

- ▶ Increased Demand
- ► Increased Severity
- ▶ Increased Housing On Campus
- Barrier to Access in the Community/Cost
- ▶ Training for Faculty, Staff & Students
- Campus Resource for a Safer Campus Community





# What Has Been Accomplished

- ▶ 16 ½ Counselors
  - Including 1 full time person at the Irvine Campus
  - Plus 3 Doctoral Interns from our APA Accredited Internship Program
- ▶ 1 Case Manager
- Receptionist
- ▶ Ratio Change: 1 to 2,285 With Interns: 1 to ~2,000
- Increased Psychiatric Services
  - Addition of Full Time Psychiatric Nurse Practitioner
- After Hours 24/7 Call Service ProtoCall





# More Accomplishments

- Addition of Pharmacist
- ► Addition of 2 Nurse Practitioners in Health Services
- Expanded Campus Support and Training
- Expansion of Titan WELL/Health Education and Prevention
  - HUT On campus 4 hours a day, in different locations, Monday-Thursday
  - BACCHUS Peer Health Educators
  - Nutrition Advocates/Peer Program
  - Active Minds
  - Addition of Health Educator and Dietician

#### And There's Even More!

- ▶ Wellness Classes
  - Art of Wellness
  - Mood Wellness
  - Stress Wellness
  - Thought Wellness
  - Yoga as Healing

- Student Wellness Without Walls
  - The TitanWELL Hut
  - Collaboration with many areas on campus
  - Fullerton Flu Fighters
- ► Student Wellness Integration
  - Addition of Wellness Integration Specialist
  - Space Renovations for additional Offices
    - Central Nursing Station
    - Medical Records conversion to Administration.



# Ongoing Basic and Augmented Services

- Primary Care Medical Visits
- Radiology
- ▶ Pharmacy
- Family PACT Family Planning Services
- ► Laboratory Services
- ► Immunization Services

- ▶ Counseling
- ▶ Psychiatry
- ▶ Physical Therapy
- ▶ Chiropractic
- Acupuncture
- ▶ Optometry
- ▶ Walk-In Care







# 2016-17 System-wide Health Center Fees

Long Beach	\$90*	San José	\$290*
Northridge	\$120	Bakersfield	\$296*
Dominguez Hills	\$150	San Diego	\$300
Fullerton	\$160	San Marcos	\$302
Los Angeles	\$165	San Luis Obispo	\$308
Monterey Bay	\$186	San Francisco	\$314
		Stanislaus	\$376
Channel Islands	\$190	Sonoma	\$388
East Bay	\$225*	Humboldt	\$428
Fresno	\$226	Maritime	\$680
Sacramento	\$232	*Does not include Counseling services	
San Bernardino	\$247		
Pomona	\$265		SU Average
Chico	\$270		h Center: \$240

#### Health Center Fee Revenue

\$160 X 40,000 students

= \$6,400,000

Summer Fees \$80 X 4,500 students

= \$ 360,000

Total Estimate

= \$6,760,000

Total Revenue Actually Collected Last Year

= \$6,773,445

# Health Center Fee Expenses

- ▶ Salaries
  - Management Salaries
  - Counseling
  - Psychiatry
  - Health Services
  - TitanWELL
  - Benefits
- Supplies
  - Promotional Items
  - Supplies & Services

\$6,385,050

\$275,677

Total: \$6,660,727

#### The Numbers!

#### **TitanWELL 2015-16**

- The total attendance for workshops, individual appointments, campus events, and the PHUN Hut was 39,424
- Presented 4 different sessions at the national BACCHUS Convention:
  - Geek Up the Party
  - Sleep Eazzzy
  - Dog Therapy Pilot Program
  - Nutrition Advocates



- Programming included:
  - Sleep Health
  - Stress Management
  - Nutrition Workshops
  - Step Up Bystander Intervention for Sexual Assault
  - Sexual Health
  - General Wellness Find Your Balance
  - Alcohol and Other Drugs
- ► Collaborations:
  - University 100, New Student Programs, American Language Program, Fraternity and Sorority Life

#### **More Numbers!**

#### CAPS 2015-16

- 6% of the CSUF student body used services at CAPS
- Provided 9,983 counseling and 1,829 psychiatric appointments which were utilized by 2,340 students
- Each semester, CAPS offered 6 weekly psychotherapy groups to provide students with added counseling support
- Case Management was provided for 222 students with 311 case management appointments
- Participated in 201 Outreach Events, serving 4,081 students







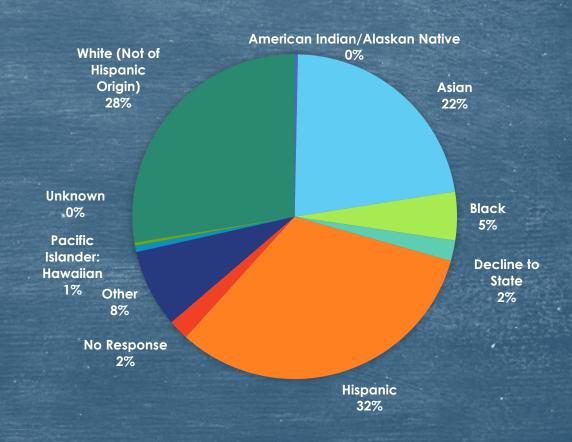
- Yoga as Healing and Eating Task Force Added
- 59 Wellness Workshops were offered
- Daily Walk-in/Crisis: 464 appointments for 437 students Up from 378 last year
- Irvine Campus: 1 Full time counselor provided 471 psychotherapy appointments to 99 students—a 61% increase from the previous year

#### **And Even More Numbers!**

#### Health Services 2015-16


- 47,268 medical
   appointments up from last
   year by over 10,000 visits
- > 53% of all CSUF students or 20,906 individual students accessed medical care at Health Services

#### ▶ Patients by Ethnicity



# Health Facilities Fee History

- ► History:
  - Started Early 1970s to pay for new building
    - Cost \$1.75 Million
  - \$3 per semester/\$6 per academic year
  - Has never increased



his is how artists envision the new Student ealth Center, to be built east of the Physical ducation Building. Six times larger than the resent facility, the \$1.75 million structure is lanned for occupancy in spring 1973. State

23 meeting. The present Student Health Cente located on the fifth floor of the Letters as Science Building, will not adequately hand CSF's maximum capacity of 30,000 student according to Dr. William H. Wickett, medical director.

The development and operation of health center facilities, on CSU campuses, has been authorized as a self-supporting program. Education Code statutory authority permits the trustees to establish a mandatory facility fee for the construction and maintenance of health center facilities. The statutes in the California State University Bond Act of 1947 permit the Board of Trustees to use an established mandatory health center facility fee as a revenue source to repay bonds issued by the Trustees in order to fund the construction of health center facilities on CSU campuses.

# 2016-17 System-wide Health Facilities Fees

Monterey Bay	\$0	Los Angeles	\$8
Bakersfield	\$6	San Luis Obispo	\$10
Channel Islands	\$6	Stanislaus	\$18
Chico	\$6	Maritime	\$21
Dominguez Hills	\$6	San Bernardino	\$26
East Bay	\$6	Sonoma	\$34
Fresno	\$6	Sacramento	\$44
Fullerton:	\$6	San Diego	\$50
Humboldt	\$6	San Marcos	\$50
Long Beach	\$6	San José	\$118
Northridge	\$6		
Pomona	\$6	CCU Assessed	
San Francisco	\$6	CSU Average	

# Health Facilities Fee Revenues & Expenditures

► Estimated Budget:

Revenue:  $$6 \times 40,000 = $240,000$ 

Expenses: State Pro Rata \$11,407\*

Chancellor's Office \$28,571\*

\$200,022

Pays for building upgrades, repairs, equipment, IT and infrastructure costs

<sup>\*</sup> The greatest portion of the State Pro Rata, which is the health benefits costs, is passed on to campuses based on what retirement expenses were recorded two fiscal years ago.

#### The Future

➤ Continued Integration of Services



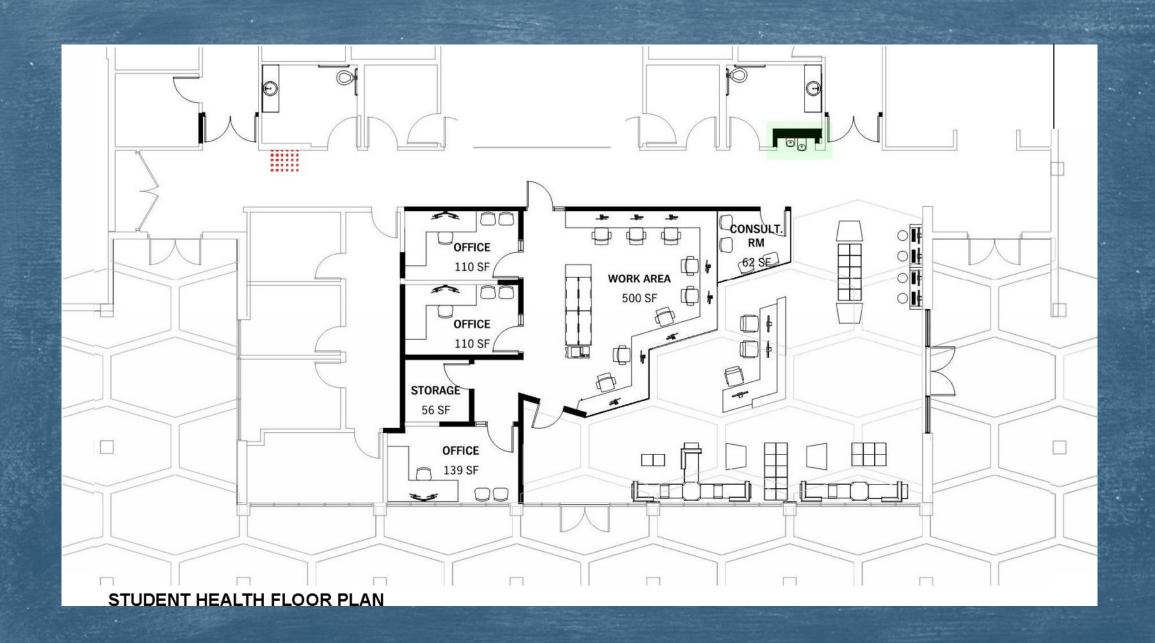
- Expanded Wellness and Life Skills Programming and Classes
- Collaborations Continued and Expanded!

- Continued Integration of Space for Better Utilization
  - Current Reception Integration Renovation





Concept Plan















Concept View



Concept View



Concept View



Questions & Discussion